



7.0*7.0mm illuminated tact switches

Features

- Illuminated LED integrated
- Through-in and surface mount mount
- 500,000 long-life cycles
- Various single and bi-color LED optional
- Custom legends is available



Applications

 $\label{panel} \mbox{Panel control that requires tactile switch with illumination integrated.}$

Typical for applications in pro audio&video, industrial, medical, security device, communication

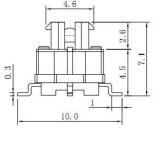
Specification

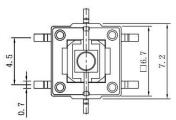
MPN	TS16 series
Power Rating	12 VDC at 50mA
Insulation Resistance	100ΜΩ
Dielectrical Strength	250VAC for 1-minute
Operating Force	160gf/250gf
Travel	0.25+/-0.1mm
Function	Momentary

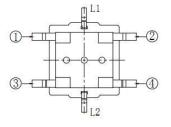
Dimension

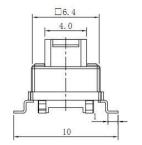
TS16-0000WA





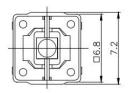


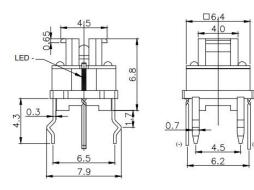




TS16-0000R

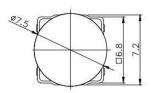


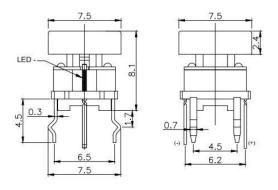




TS16-0023WR

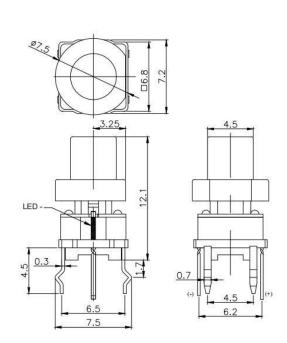






TS16-00EWRG

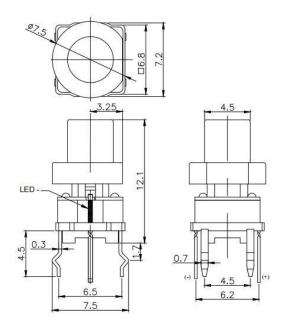






TS16-00EBG6





TS16-0065WR



