

Features

- Illuminated LED integrated
- Through-in and right angle mount
- 500,000 long-life cycles
- Various single and bi-color LED optional
- Custom legends is available



Applications

Panel control that requires tactile switch with illumination integrated. Typical for applications in pro audio&video, industrial, medical, security device,communication

Specification

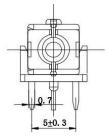
MPN	TS20 series
Power Rating	12 VDC at 50mA
Insulation Resistance	100ΜΩ
Dielectrical Strength	250VAC for 1-minute
Operating Force	160gf/250gf
Travel	0.25+/-0.1mm
Function	Momentary

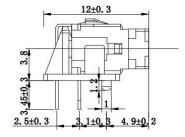


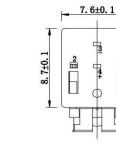
Dimension

TS20-0000W





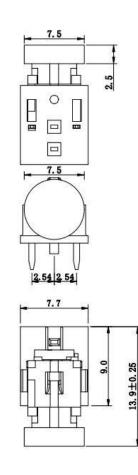


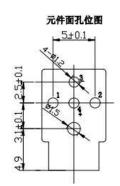


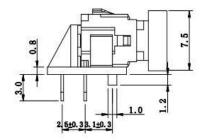


TS20-003AG1



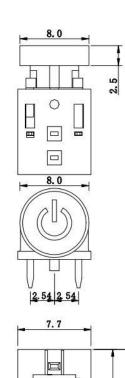






TS20-0025BG1

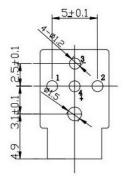


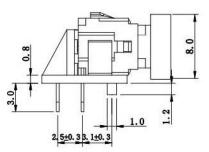


9.0

13.9±0.25

۰

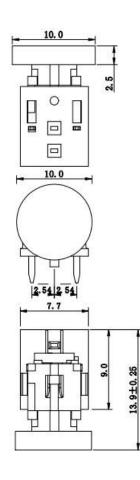


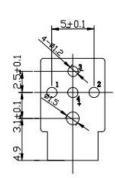


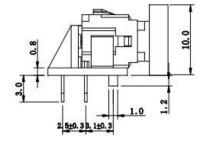


TS20-007AG6



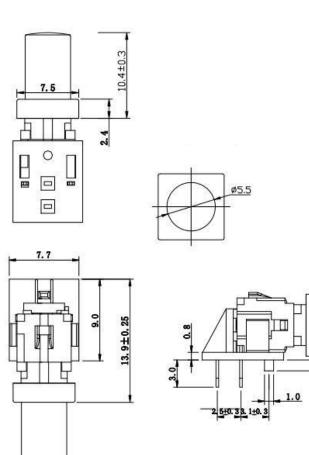






TS20-00TWR







1.2